Invitation To Seminar Fri., July 5, 2024 • 5-10:30 PM Le Royal Meridien • Chennai, Tamil Nadu 600016, India

Presented by: Dr. Krishnan Suthanthiran, President/Founder of TeamBest Global Companies and Best Cure Foundation



Sponsored by Best Cure Foundation and TeamBest Global Companies

5-5:45 PM Registration – Appetizers and juice/soft drinks/coffee/tea

6-7:30 PM FIRST SESSION:

(Part 1) How can we save as many as 50% of those dying today? (Part 2) 75 Year History of Radiation Therapy for Benign and Malignant Diseases

> 7:30-8 PM Break—Appetizers and Drinks (one alcoholic beverage per person)

8-9 PM SECOND SESSION:

The Future of Cyclotrons, Theranostics and Ultrasound Imaging for Diagnosis and Treatment

Announcement of new medical centers and societies

 Opening of a New Cancer Center in Coimbatore, Tamil Nadu India with the world's first Gamma Beam 100-80 CM, Equinox Unit with built In Electronic MLC for IMRT, SBRS and Active RX, Treatment Planning Systems invented and manufactured by Best Threatmonics, LTD, and Best Nomos companies of TeamBest Global.

 Opening of the world's first Best Cure Foundation Non-Profit Best Cure Proactive, Preventive, Primary, Medical, Dental and Eye Care Wellness Center in Coimbatore by the end of 2024.



9-10:30 PM Dinner Assortment of vegetarian and non-vegetarian with two meat options (one alcoholic beverage per person)

To RSVP or for more information please contact: dyun Soni at +91-9911773322 (vidyun@taambest.com), Anil Shukka at +91-9560506304 (anil.shukka@taambest.com or Yamunashri Kumar Saravanan at +91-905599224 (yamunasarav@taambest.com)

YAN AND

For more information visit www.TeamBest.com or www.BestCure.md



Krishnan Suthanthiran

krish@teambest.com

Founder and President of TeamBest Global Companies, Best Cure Foundation and Kitsault Energy



Main goals of Best Cure Foundation





model with express

linked to general and super specialty



3

Reduce suffering/

deaths from major

diseases such

as cardiac, cancer.

diabetes, etc. by

50% by the end of the next decade.



5

Engaging in Global Food Production Growth, Conservation and Reducing Waste.

Encouraging young athletes, including physically challenged, to excel.

Best

part of the world

by 2040.





Best Cure Global Healthcare System is comprised of:

- Best Cure Health System (non-profit)
- Best Cure Insurance (non-profit)
- Best Cure Clinical Research Institute (non-profit)
- Best Medical Real Estate Investment Trust (for profit public company)
- · Best Medical Capital (for profit public company)
- TeamBest Global (TBG) companies (for profit public company)

All of the non-profit organizations will be under Best Cure Foundation (BCF), a non-profit, global, private, nen-governmental organization founded in 2007 and supported entirely by Krishnan Suthanihiran, President/Founder of 1966 and BCF.

Best Medical International, Inc. 7643 Fullerton Road, Springfield, VA 22153 USA tel: 703 451 2378 800 336 4970 www.besttotalsolutions.com www.teambest.com



Best Cure Global Healthcare Delivery System



TBG companies in collaboration with the BCF plan to establish 100s of **Best Cure Global Healthcare Delivery of Proactive, Preventive, Primary Care and Multi-specialty Medical Centers** to serve the needs of the global cancer population. They aim to promote Total Health[™] (prevention, early detection, effective treatment and total cure) and practice Proactive Healthcare[™] (full transparency on benefits, clinical outcome and costs) and reduce the cost of healthcare by 30 percent or more.



3E: Education, Empowerment and Equality

A division under Best Cure Foundation to promote the development and advancement of women

Krishnan Suthanthiran established a division under BCF called **3E: Education, Empowerment and Equality** to promote the development and advancement of women. It is his belief that every man and woman was given birth to, nursed, and nourished by women, and therefore, they share a greater responsibility in juggling career and family, in raising children and caring for the home. In memory of his mother, Krishnan is proud to support women around the world in pursuing their goals through the 3E organization.

Having lost his father to cancer in 1968, Krishnan Suthanthiran launched his **Global War on Cancer** on April 29, 2015 in memory of him.



1 Best Drive Pittsburgh, PA 15202 USA Tel: 412 312 6700 800 70 NOMOS Fax: 412 312 6701 www.nomos.com

MSF-0019(R1)

Best medical international

7643 Fullerton Road Springfield, VA 22153 USA Tel: 703 451 2378 800 336 4970 Fax: 703 451 5228 www.teambest.com



Best[™] Compact SimulView[™] Ultrasound Imaging System

- Patented probe design with simultaneous imaging of sagittal and transverse planes
- Longitudinal array provides for 140 mm length of view encompassing the bladder, prostate and perineum
- Superior HD Image resolution for improved implant accuracy, speed and physician confidence level
- Advanced drawing and editing tools which include user-defined line widths and colors for fiducial and anatomical markers
- Advanced modular software design provides for future upgrade path via in-house and independently developed technologies
- System converts from stand-based to desktop without losing any functionality

FAMREST GLORA

Ethinkin

Medicin

mBest

www.teambest.com


- Supports more than 20 probes of various geometries and use locations
- For more information please visit: <u>http://www.teambest.com/videos/Best-nomos-</u> <u>Compact-Sonalis-1080p.mp4</u>







-



 21.5" touch screen technology

 Superior HD image resolution for improved procedure accuracy, speed and physician confidence level



Best Medical International, Inc. • 7643 Fullerton Road • Springfield, VA 22153 USA tel 703 451 2378 800 336 4970 • www.teambest.com • www.nomos.com

Best nomos Compact Sonalis[®] Ultrasound System

FEATURING SimulView[™] Ultrasound Technology

The Best[™] Sonalis[®] Ultrasound Imaging System provides superior visualization of HDR, LDR, RF or Cryosurgical procedures. Our patented SimulView[™] Technology provides simultaneous "live" views of the prostate in both planes, thereby increasing treatment accuracy and precision.



Additional Features:

- Patented probe design
- Sagittal array provides for 140 mm length of view encompassing the bladder, prostate and perineal tissue
- Advanced modular software design provides for future upgrade path
- Convertible to desktop or portable without losing any functionality

- Advanced drawing and editing tools which include userdefined line widths and colors
- Dual battery backup built-in to protect from power loss
- Multiple brachytherapy grid options with user-definable grid symbols and colors
- 21.5" touch screen with multi-point touch capabilities





in ultrasound technology





Sonalis[®] Transducers

We offer probes for the most common types of procedures and imaging, all with the enhanced image quality and high resolution that you would expect from the BEST name in ultrasounds!

Nerve Block, Opthalmic, Thyroid, Vascular

Access, Venous

16L5 Linear Array

Applications: Breast, Lung, MSK,

Nerve Block, Vascular Access

VET Biopsy Kit Available

8V3 Phased Array

Applications: Cardiac

8L2A Linear Array Applications: Arterial, Carotid, Vascular

Access, Venous



12L5A Linear Array Applications: Arterial, Breast, Carotid, Dialysis Access, Lung, Neonatal Hip, Nerve Block, Opthalmic, Testes, Thyroid, Vascular Access, Venous

14L3 Linear Array Applications: Arterial, Breast, Carotid, Dialvsis Access, Lung, MSK, Neonatal Hip, Nerve Block, Opthalmic, Testes, Thyroid, Vascular Access, Venous

> 4V2A Phased Array Applications: Cardiac, FAST, TCD

5C2A Curved Arrav

9MC3 Curved Array

Applications: Abdominal, FAST, Fetal Cardiac,

Applications: Abdominal, Cardiac, Neonatal

Head, Small Parts, Thyroid, Vascular Access

MSK, OB/GYN, Renal, Thyroid, Visceral **Biopsy Kit Available**

15LW4 Linear Array

Applications: Arterial, Breast, Carotid, Dialysis Access, Lung, MSK, Neonatal Hip, Nerve Block, Opthalmic, Testes, Thyroid, Vascular Access, Venous

Biopsy Kit Available



15LA Linear Array Applications: Arterial, Breast, Carotid, Dialvsis Access, Lung, MSK, Neonatal Hip, Nerve Block, Opthalmic, Testes, Thyroid, Vascular Access, Venous

Biopsy Kit Available

15L4A Linear Array 8EC4A Endocavity Applications: Arterial, Breast, Carotid, Dialvsis Access, Lung, MSK, Neonatal Hip,

Applications: OB/GYN, Prostate **Biopsy Kit Available**

> XY-BI-Plane Phased Array Applications: Cardiac, Vascular, Lung

10EC4A Endocavity Applications: OB/GYN, Prostate Biopsy Kit Available

10BP4 Bi-Plane Applications: Prostate

100 8BP4 Bi-Plane Applications: Prostate

8TE3 Trans-esophageal Applications: Motorized Adult Multiplane TEE Probe



16HL7 High Frequency Linear Array Applications: MSK. Venous

Best Nomos, 1 Best Drive, Pittsburgh, PA 15202 USA tel: 412 312 6700 800 70 NOMOS fax: 412 312 6701 www.nomos.com

q



TeamBest Global Companies

Best medical international Best Cyclotron Systems Best Particle Therapy Best Theratronics Best medical canada Best medical italy

Best ABT Molecular Imaging



arplay medical HUESTISMEDICAL Best nomos Best Dosimetry Services CNMG Best NDT KITSAULT ENERGY FUELING THE GREEN FUTURE









for everyone

Best entertainment

TeamBest ASIA

Best Cure Foundation





www.bestcure.md


3E–Education, Empowerment and Equality







Proud Indian Party





www.proudindian.org

International Society for Surgery & Surgical Oncology





www.issso.org

International Society for Breast Surgeons







International Society for Radiation Medicine & Molecular Imaging



www.isrmmi.org



International Society for Radiology and Imaging



www.isri.ca



International Society for Therapeutic Radiology & Oncology







International Society for Ultrasound Imaging



www.isusi.org



Kitsault Energy





www.kitsaultenergy.com





www.bestmedical.com





www.bestcyclotron.com





www.bestcyclotron.com/particletherapy







24





www.bestmedicalcanada.com



www.teambest.com





www.bestabt.com



27





www.bestvascular.com



www.bestvascular.com



29

Best Automation & Robotics

A TEAMBEST GLOBAL COMPANY



www.teambestautomation.com





www.bestdosimetry.com



www.nomos.com





www.teambest.in











www.cnmcco.com



35

HUESTISMEDICAL making it affordable[™]

A TEAMBEST GLOBAL COMPANY

www.nomos.com





A TEAMBEST GLOBAL COMPANY

www.arplay.com



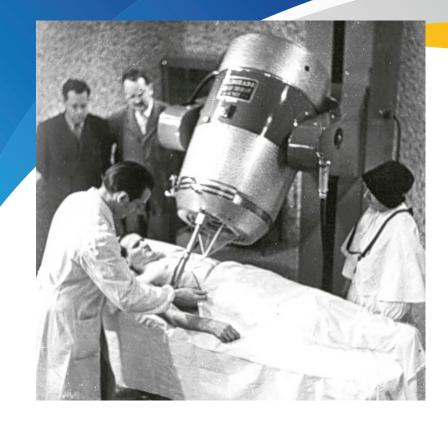


www.bestentertainment.ca



Radiation Therapy75 Year HistoryPast, Present, and Future









The Eldorado A at Victoria Hospital in London, Ontario in 1951.

Evolution of Radiation Therapy – Cobalt-60

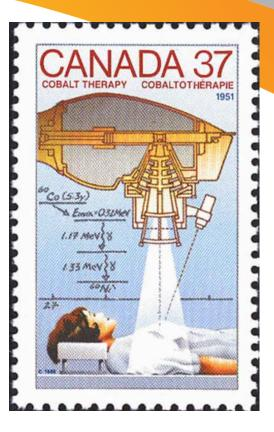
Cobalt 60 widely used for conventional RT in most of the world.

But..

Has lacked the required technical R&D to facilitate IMRT/IGRT...



UNTIL NOW





EQUIN

Best GammaBeam[™] 300-100 CM Equinox [™] Teletherapy System with Avanza 6D Patient Positioning Table

The GammaBeam[™] 300-100 CM Equinox[™] is an evolution of the Theratron line of treat-ment devices. The advanced design provides freedom in treatment planning and can interface to all of the major record/verify systems to allow for rapid treatment parameter loading, treatment set-up verification and the recording of delivery.



Best[™] GammaBeam[™] 300-100 CM Equinox[™] Teletherapy System with Avanza 6D Patient Positioning Table



UPGRADE Kit

For all old Theratron units, 80 or 100 cm including IMRT capabilities w/built in or external MLC





TEAMBEST GLOBAL®

REthinkina

Medicine

LOWER

www.teambest.con

TEAMBEST GLOBAL

healthcare for everyor

The

www.teambest.com

Your True Partner

| UPGRADE includes: | |
|---|--|
| Removing all old controls, electronics and installing a new control system and covers Replacing the old avanza" Retaining rotation c is optiona with the new quinox collimator | table new Table the head apability |

TEAMBEST GLOBAL®

TeamBest Your True Partner

www.teambest.com

UPGRADE features:

Best Theratronics Ltd., 413 March Road, Ottawa, Ontario K2K 0E4 Canada tel: 613 591 2100 866 792 8598 www.theratronics.com www.teambest.com

*Certain products shown are not available for sale currently.



Best medical international





Best[™] GammaBeam[™] 300-100 CM Equinox[™] Teletherapy System with Avanza 6D Patient Positioning Table



System ammaBeam™ CM Equinox™

Best Medical International, Inc. | 7643 Fullerton Road | Springfield, VA 22153 USA tel: 703 451 2378 800 336 4970 www.besttotalsolutions.com www.teambest.com

> AFRICA | ASIA | EUROPE | LATIN AMERICA | MIDDLE EAST | NORTH AMERICA "Certain products shown are not available for sale currently. TeamBest Global Companies ©2024

BE PART OF OUR TEAM

TBG is currently hiring talented engineers manufacturing/computer/ software programmers, magnet physicists, scientists, and others. Please email Krish Suthanthiran at Krish@teambest.com or Jignasha@teambest.com.

TBG Expansion Plans

TeamBest Global Companies (TBG), in partnership with Best Cure Foundation, plan to manufacture and establish 1000s of medical centers around the globe. These centers will include Best Cure Proactive, Preventive, Privnary, Medical, Dental and Eye Care Wellness Centers, as well as treatment centers for cardiac, cancer, diabetes, and infectious diseases.

TBG Companies are expanding operations in the United States and India to meet the increasing demand for manufacturing advanced medical equipment such as cyclotrons, Linacs, MRI, CT, PET CT, X-ray, Ultrasound, and other technologies. The goal is to sell and provide these technologies globally as part of the Best Cure Global Healthcare Delivery.











Best Model B25p Cyclotron

Best Model 6-15 MeV Compact High Current/





Best B 100p, BG 95p and B 11p Sub-Compact Self-Shielded Cyclotron w/Optional Second Chemistry Module



Best Model B35ADP Alpha/Deuteron/Proton Cyclotron





Best Particle Therapy 400 MeV ion Rapid Cycling Medical Synchrotron (iRCMS)



Best Cyclotron Systems, Inc. | 3024 Topside Business Park Drive | Louisville, Tennessee 37777 USA tel: 613 591 2100 866 792 8598 www.theratronics.com www.teambest.com AFRICA ASIA EUROPE | LATIN AMERICA | MIDDLE EAST | NORTH AMERICA

*Certain products shown are not available for sale currently. TeamBest Global Companies @2024







INTRACAVITARY AND INTERSTITIAL RADIATION THERAPY IN THE MANAGEMENT OF NASOPHARYNGEAL CANCERS

Ulrich K. Henschke MD, PhD 420 East 66th Street New York, N.Y. 10021

Invited paper and exhibit presented at the XII International Congress of Radiology in Tokyo, Japan, October 6-11, 1969. Based on clinical and experimental work carried out in cooperation with Basil S. Hilaris MD, John S. Lewis MD, David G. Mahan BA, and Felix W. Mick and supported in part by PHS grant CS 9369.

INTRACAVITARY APPLICATIONS

We have used intracavitary applications routinely in combination with external supervoltage radiationtherapy for the primary treatment of all nasopharyngeal cancers.

As in the treatment of cancer of the uterine cervix, this combination of intracavitary and external radiation results in a better dose distribution and permits a higher tumor dose. And only with the help of an intracavitary applicator is it possible to deliver to the cancerbearing portions of the nasopharynx a higher dose than to the normal portions.

Intracavitary applications have been greatly facilitated by the remote afterloader, which we first described in 1964. It has three small cobalt-60 sources, each one millimeter in diameter and 500 to 1000 millicuries. During the treatment, the patient remains in a well shielded room, and the sources are inserted by remote control from a separate control room into the previously positioned nasopharynx applicator.

For the patient, the remote afterloader provides greater comfort due to the short treatment times of 10 to 20 minutes. For the physicians and the technicians, it completely eliminates radiationexposure.

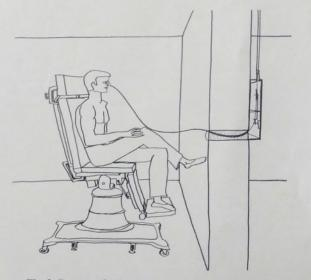



Fig. 1. Remote afterloading of intracavitary nasopharynx applicator.

Best[™] HDR Afterloader





Best[™] Kobold Applicators



Krishnan Suthanthiran's Parents



Krishnan Suthanthiran's Father

Having lost his father to cancer in 1968, Krishnan Suthanthiran launched his Global War on Cancer on April 29, 2015 in memory of him.

49



Global War on Cancer

Launched by Best Cure Foundation & TeamBest Companies

While there have been many significant improvements and advancements in medical technologies, many patients around the world do not receive timely interventions or the right care. Mr. Suthanthiran firmly believes more should be done. In 2007, he formed the Best Cure Foundation to work with TeamBest companies, and other leading-edge companies and experts, to establish a Hub-and-Spoke model of healthcare delivery systems to overcome these shortcomings. Best Cure Foundation's goal is to launch a "Global War on Cancer" that includes express and mobile clinics linked to general and super-specialty medical centers worldwide.



Global War on Cancer

Launched by Best Cure Foundation & TeamBest Companies

Mr. Suthanthiran has interacted with those in the private sector and government agencies, in more than 20 countries over the last few years in Asia, South America, the Middle East, and North America. In that time, he has stated, "It is clear that there is a groundswell of support for a better, affordable, and accessible healthcare delivery system globally."

He has established and acquired a number of medical companies globally, in order to collect many of the technologies needed to establish a Proactive Healthcare Delivery System, focused on transparency of clinical benefits, outcome, and cost using a Total Health Approach – Prevention, Early Detection, and Effective Treatment for Total Cure.





Krishnan Suthanthiran's Mother

Krishnan Suthanthiran has established a division under BCF called **"3E – Education, Empowerment and Equality"** to promote the development and advancement of women. It is his belief that every man and woman was given birth to, nursed, and nourished by women, and therefore, they share a greater responsibility in juggling career and family, in raising children and caring for the home. In memory of his mother, Krish is proud to support women around the world in pursuing their goals through the 3E organization.

Best Cure Foundation's aim is to establish:

- Express/mobile clinics and medical centers as non-profit, private, non-governmental organizations that are self sustaining
- Best Cure U.S. Health Corps
- Best Cure International Health Corps
- Best Cure Global Institute
- Best Cure Global Standard of Care
- Best Cure Global Purchasing Organization



• Best Cure Global Insurance

As part of its **Global Healthcare Delivery System**, the Best Cure Foundation (BCF) plans to establish many 1000s of Proactive, Preventive, Primary Medical, Dental and Eye Care Wellness Centers globally.



BCF plans to establish a Cancer Center with GammaBeam 100-80 CM with built in MLC to provide IMRT, 3D-CRT, SBRT, etc., offering 24/7 with HDR, Cobalt-60/Iridium 192 Remote After Loader.



The goals of the BCF are to:

- 1. Provide purified drinking water and affordable sewer systems in every part of the world by 2040,
- 2. Establish a global standard of healthcare delivery system using a hub & spoke model with express and mobile clinics linked to general and super specialty medical centers, and
- 3. Reduce suffering/deaths from major diseases such as cardiac, cancer, diabetes, etc. by fifty percent toward the end of the next decade.



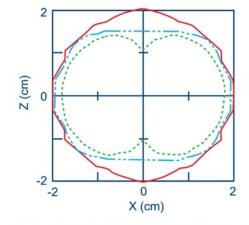


medical international

A TEAMBEST GLOBAL COMPANY

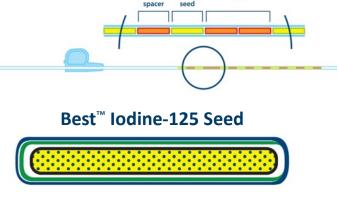


Best[™] Seeds for Brachytherapy



Experimentally Measured Isodose Curves of 20 cGy/h from I-125 Seeds, Best[°] Model 2300 Series (solid red line), Model 6702 (broken blue line) and Model 6711 (dotted green line)

Ravinder Nath and Anthony Melillo Medical Physics, 20(5), 1480 (1993)



5 mm

5 mm

1 cm

Best[™] Palladium-103 Seed



58



Best[™] Iridium-192 Seeds in Nylon Ribbon







- Seeds are 3.0 mm in length and 0.5 mm in diameter
- 0.37 MeV (average) Gamma Emission Energy
- Half-life of 74.3 days
- HVL (50% attenuation) about 3 mm Lead
- Specific Gamma ray constant 4.6 R cm²/mCi/hr
- Custom spacing available

Best[™] Gold-198 Seeds



- Seeds are 2.5 mm in length and 0.8 mm in diameter
- 420 keV (average) Gamma Emission Energy
- Metallic Gold pellet encapsulated in Platinum
- Half-life of 2.7 days
- HVL (50% attenuation) about 4 mm Lead
- Specific Gamma ray constant 2.35 R cm²/mCi/hr
- Custom activites available

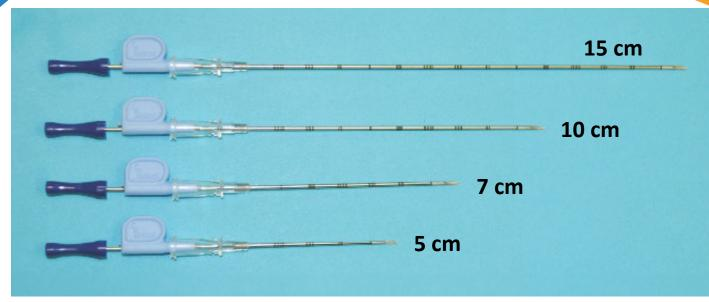


Best[™] Radiopaque Gold Marker Strands





Best[™] Localization Needles





Best[™] Brachytherapy Kit for Interstitial Applications



5 Implant Needles

5 Stylets with Hubs





5 Red Caps

5 Half Moon Buttons**

5 Single Leader Catheters*

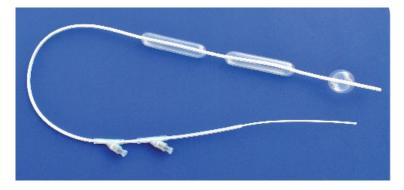
* Catheter tubes are available in 5 colors (purple, green, yellow, clear or blue) with either radiopaque or clear nylon buttons.

** Half Moon Buttons are available in radiopaque (pictured) or clear nylon.

Best[™] Double-Balloon Breast Brachytherapy Applicator

Best[™] Esophageal Brachytherapy Applicator







Intravascular Brachytherapy





Best[™] Templates



Central Rod (Reusable)





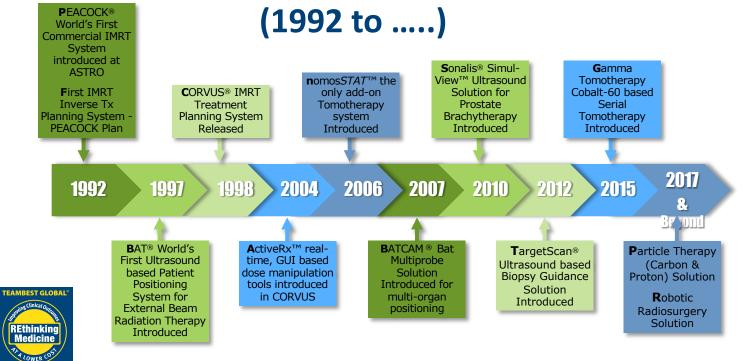
LDR GYN Template (Disposable)



www.nomos.com



The Market Revolution Timeline



TEAMBEST GLOBAL®

World . One

HA

healthcare for everyone

TeamBest

www.teambest.com

www.teambest.co

Your True Partner



DEPARTMENT OF HEALTH & HUMAN SERVICES

JUN

4 1993

Public Health Service

Food and Drug Administration 1390 Piccard Drive Rockville, MD 20850

Sankara Ramaswamy Research Scientist Best Industries, Inc. 7643 Fullerton Road Springfield, Virginia 22153 Re: K924261/B Radioactive Cesium Seeds/Sources Dated: April 28, 1993 Received: April 29, 1993 Regulatory Class: II 21 GFR 892.5730

Dear Mr. Ramaswamy:

We have reviewed your Section 510(k) notification of intent to market the device referenced above and we have determined the device is substantially equivalent to devices marketed in interstate commerce prior to May 28, 1976, the enactment date of the Medical Device Amendments. You may, therefore, market the device, subject to the general controls provisions of the Federal Food, Drug, and Cosmetic Act (Act). General controls provisions of the Act include requirements for registration, listing of devices, good manufacturing practice, labeling, and prohibitions against misbranding and adulteration.

If your device is classified (see above) into either class II (Special Controls) or class III (Premarket Approval) it may be subject to such additional controls. Existing major regulations affecting your device can be found in the Code of Federal Regulations, Title 21, Parts 800 to 895. In addition, the Food and Drug Administration (FDA) may publish further announcements concerning your device in the <u>Federal Register</u>. Please note: this response to your premarket notification submission does not affect any obligation you might have under the Radiation Control for Health and Safety Act of 1968, or other Federal Laws or Regulations.

This letter immediately will allow you to begin marketing your device as described. A FDA finding of substantial equivalence for your device to a legally marketed predicate device results in a classification for your device and permits your device to proceed to the market, but it does not mean that FDA <u>approves</u> your device. Therefore, you may not promote or in anyway represent your device, or its labeling as being approved by FDA. If you desire specific advice on the labeling for your device, please contact the Division of Compliance Operations, Device Labeling Compliance Branch (HFZ-326) at (301) 427-1342. Other general information on your responsibilities under the Act, may be obtained from the Division of Small Manufacturers Assistance at their toll free number (800) 638-2041 or at (301) 443-6597.

Sincerely yours.

Lillian Yin, Ph.D. Director, Division of Reproductive, Abdominal, Ear, Nose and Throat, and Radiological Devices Office of Device Evaluation Center for Devices and Radiological Health



CVO-2000 Warming Oven for Thermoplastics



Fixed Red or Green Diode Lasers



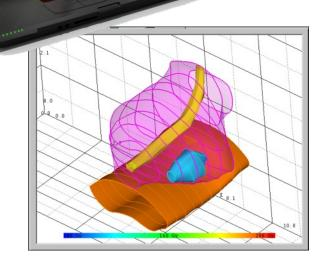


Best[™] NOMOS Treatment Planning System (TPS)





Best[™] NOMOS Treatment Planning System (TPS)

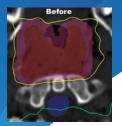


Laptop based TPS:

- Concurrent 2D/3D Visualization
- Easy to use GUI workflow
- Planning templates

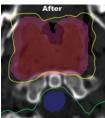
Future Directions:

- Pathology mapping/octant dosimetry
- Integrated data flows between pathology and treatment planning



Dose Drag Tool





Features Not Found on any other IMRT Treatment Planning System

ActiveRx Shows the Implications of Dose Adjustments in Minutes

When a physician asks for a change in the treatment plan using a variety of on-screen dose adjustment tools, ActiveRx immediately shows the implications of that change. Even for complex IMRT treatments, where thousands of beams are used, ActiveRx produces results in minutes. This allows clinicians to quickly understand the subtle interplays of competing goals and move directly to the point of best balance for their patients.

Patient Treatment

CORVUS creates plans that can be delivered on virtually all OEM MLCs, both static and dynamic delivery, and provides the horsepower to plan for the highly conformal demands of serial tomotherapy delivery.

AccuBoost[®] Partial Breast Radiotherapy









Raycell[®] Mk2 Blood Irradiator

Treatment of Graft-Versus-Host Disease (TA-GVHD) is almost always ineffective, and therefore management must focus on prevention by minimizing the risk of developing the condition. Blood irradiation using the Raycell[®] Mk2 uses two opposing x-ray tubes to deliver superior uniform dose.







X-ray Blood Irradiator–Raycell[®] CE

The Raycell[®] CE X-ray Blood Irradiator is an ideal alternative for smaller facilities with on-site blood processing requirements. It demands minimal administration and achieves comparable throughput to other self-contained irradiator systems. And, Raycell[®] CE is available right in the lab where you need it.





Raycell[®] Mk1 X-ray Blood Irradiator

Effective, convenient and user friendly, the Raycell[®] Mk1 X-ray Blood Irradiator provides a safe and costeffective choice for blood irradiation back by Best Theratronics' trusted expertise and commitment to quality.



teamhest co

Raycell[®] X40 Research Irradiator

- X-ray version of the Gammacell[®] 40 Exactor
- Delivers a central dose of ~1.5 Gy/min
- 8.0 L sample container
- Excellent dose uniformity
- Self-contained cooling system no external water required



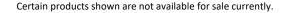


| Feature | Serial Tomotherapy (nomosSTAT [™]) | Helical Tomotherapy (Tomotherapy [®]) | Remarks |
|------------|--|---|---|
| Delivery | Serial (slice) tomotherapy delivers a cylinder of radiation by rotating a binary collimator around the patient; then the table is moved a fixed amount and another cylinder is delivered, repeatedly in a serial fashion until the entire region is treated. Beam is off when table is moving. | Helical (spiral) tomotherapy delivers radiation by rotating a binary collimator around the patient with simultaneous movement of the table while the beam is on, delivering a helical, screw-thread type pattern. | Serial tomotherapy allows control of beam intensities for each slice being treated. |
| Treatments | Coplanar and non-Coplanar treatments (treat difficult tumors by "kicking" the couch) | Coplanar treatments only (as the linear accelerator is in a ring gantry which leads to fixed couch/gantry relationship) | With nomosSTAT you can treat isocentrally and non-isocentrally, an advantage for treatment of tumors in critical locations |
| Energy | Can be installed on various LINACs with different energies | 6 MV photons only | nomosSTAT works with almost any accelerator and Equinox Cobalt-60 Teletherapy system. It is an add on package to upgrade the accelerators. |
| Service | Can be removed for servicing | Entire system is down | Treatment Systems can be used for conventional therapy with nomosSTAT in service |
| Cost | \$\$ | \$\$\$\$ | nomosSTAT provides better options at lower cost |

Best[™] Nomos TargetScan Touch

Ultrasound-based transrectal and transperineal biopsy system for prostrate cancer diagnosis







A TEAMBEST GLOBAL COMPANY

| B100 Cyclotron | 7.5 MeV | Capable of producing: ¹⁸FDG and Na¹⁸F • Single or batch dose production Integrated self-shielded cyclotron, chemistry module and FDG QC module Complete production lab in a 5 x 5 meter area | |
|----------------------|---------------|--|--|
| BG-95 Cyclotron | 1-9.5 MeV | Low energy, self-shielded compact system capable of producing: ¹⁸FDG, Na¹⁸F, ¹⁸F-MISO, ¹⁸FLT, ¹⁸F-Choline, ¹⁸F-DOPA, ¹⁸F-PSMA, ¹³N and ⁶⁸Ga | |
| | 1–3 MeV | Deuterons for materials analysis* | |
| Best Cyclotrons | 70-200 MeV | For Proton Therapy* | |
| | 3–90 MeV | High current proton beams for neutron production and delivery* | |
| B6-15 Cyclotron | 1–15 MeV | Proton only, capable of high current up to 1000 Micro Amps, for medical radioisotopes | |
| B25 Cyclotron | 20, 15–25 MeV | Proton only, capable of high current up to 1000 Micro Amps, for medical radioisotopes | |
| B25u–35adp Cyclotron | 25–35 MeV | Proton or alpha/deuteron/proton, capable of high current up to 1000 Micro Amps, for medical radioisotopes | |
| B35 Cyclotron | 15–35 MeV | Proton only system for medical radioisotopes production | |
| B70/70adp Cyclotron | 35–70 MeV | Proton only or alpha/deurotron/proton systems, capable of high current up to 1000 Micro Amps, for medical radioisotopes | |



Best[™] Model BG-95 Sub-Compact Self-Shielded Cyclotron w/Optional Second Chemistry Module & Novel Target



Best[™] 70 MeV Cyclotron at INFN, Legnaro, Italy





| B15p PET | B20u/25p | B30u/35p | В70р |
|------------------------|------------------------|------------------------|------------------------|
| 15 MeV | 20/15-25 MeV | 30/15-35 MeV | 35-70 MeV |
| 400 μA + | 400 μA + | 400/1000 μA | 1000 µA |
| Targets Radiochemistry | Targets Radiochemistry | Targets Radiochemistry | Targets Radiochemistry |



Each cyclotron allows production access to special radioisotopes



Best 6–15 MeV Compact High Current/Variable Energy Proton Cyclotron

- 1–1000 µA extracted beam current
- Capable of producing the following isotopes: ¹⁸F, ⁶⁸Ga, ⁸⁹Zr, ^{99m}Tc, ¹¹C, ¹³N, ¹⁵O, ⁶⁴Cu, ⁶⁷Ga, ¹¹¹In, ¹²⁴I, ²²⁵Ac and ¹⁰³Pd
- Up to 5 x 10¹³ neutrons per second from external target
- 21 stripping foils at each stripping port for 2 minute rapid change



Best Model B35adp Alpha/ Deuteron/Proton Cyclotron for Medical Radioisotope Production & Other Applications


- Proton Particle Beam: 1000 µA Beam Current up to 35 MeV Energy
- Deuteron Particle Beam: 500 µA Beam Current up to 15 MeV Energy
- Alpha Particle Beam: 200 µA Beam Current up to 35 MeV Energy



Best 70 MeV Cyclotron Ideal for Sr-82/Rb-82 Supply and Research

- 70-35 MeV variable energy H- cyclotron
- 700 μA extracted beam current (upgradable to 1000 μA)
- 2 simultaneous extracted beams
- Multiple independent beam lines and target positions


Installation of 70MeV Cyclotron May 2015 • Legnaro, Padova, Italy

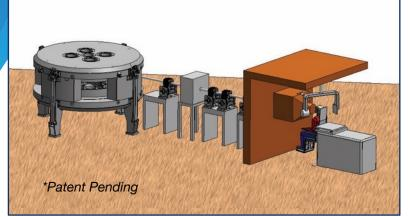


Installation of 70MeV Cyclotron May 2015 • Legnaro, Padova, Italy



70 MeV Cyclotron at INFN





Best Model 200p Cyclotron for Proton Therapy*

- From 70 MeV up to 200 MeV Variable Energy
- Dedicated for Proton Therapy with two beam lines and two treatment rooms
- For all Medical Treatments including: Benign and Malignant Tumors, Neurological, Eye, Head/Neck, Pediatric, Lung Cancers, Vascular/Cardiac/Stenosis/Ablation, etc.









iRCMS Magnet at BNL



Best ABT Press Release November 12, 2018

TeamBest Companies enters agreement to acquire ABT Molecular Imaging, Inc. and announces creation of Best ABT, Inc.

Best Medical International, Inc. (BMI) and Best Cyclotron Systems (BCS) both part of the TeamBest group of companies, are pleased to announce the creation of Best ABT, Inc. Best ABT, Inc. has entered into an agreement to acquire ABT Molecular Imaging, Inc. (ABT), a Knoxville, TN based cyclotron manufacturing company.

(continued)

Best ABT Press Release

(continued from previous slide)

The TeamBest group of companies, founded by Krishnan Suthanthiran, is headquartered in Springfield, Virginia, USA, and manufactures a variety of quality products for the radiation therapy and diagnostic community.

BCS currently offers a wide array of cyclotrons ranging from 15 MeV to 70 MeV. A fullyfunctioning Best 70 MeV cyclotron has been successfully installed in Legnaro, Italy. BCS is currently installing several other cyclotrons in various countries worldwide.

Best ABT, Inc. will be a valuable addition to the TeamBest cyclotron portfolio that will allow TeamBest to deliver quality oncology diagnosis and care to a large group of currently underserved patients worldwide. The acquisition of ABT will bring a wealth of experience in smaller cyclotron technology, as well as in automated chemistry to TeamBest.

Best ABT Press Release

(continued from previous slide)

The cyclotron manufactured by ABT, the BG-75 Biomarker Generator (BG-75 System) is smaller and easier to install and operate than most conventional systems. The BG-75 integrates a compact cyclotron with micro-chemistry and automated quality control system, to provide on-demand F-18 FDG production in one seamless solution ("Dose-On-Demand") to support the diagnostic community. With more than 25 BG-75 Systems sold worldwide, Best ABT, Inc. will allow the TeamBest group of companies to expand its global reach into more diverse markets than ever before.

With this acquisition, TeamBest is taking another step in delivering on its promise to deliver "healthcare for everyone". Together with Best Cure Foundation (BCF), the TeamBest group of companies will set up a hub-and-spoke model healthcare delivery system, linked to General, as well as Super-Specialty Medical Centers, availing themselves of all of TeamBest's new and advanced technologies worldwide.





Best ABT Molecular Imaging

The BG-75 Biomarker Generator is a revolutionary development in radio-pharmaceutical production that delivers a single or batch dose of ¹⁸F-FDG, and additional advanced ¹⁸F biomarkers, "on demand." The system provides integration of all components needed to produce and qualify PET biomarkers into a single, self-contained system that occupies a fraction of the space required by conventional solutions, simplifying the implementation of PET.





Best ABT Molecular Imaging

The BG-75 Biomarker Generator integrates a compact mini-cyclotron, kit based micro-chemistry, and automated quality control, simplifying in-house production of ¹⁸F-FDG and advanced biomarkers.

- Push button graphic interface
- Kit based chemistry
- Single or batch dose production
- Final dose delivery to syringe or vial (option)
- Automated quality control testing
- Integrated cyclotron & chemistry self-shielding
- Complete production lab in a 30²m area







Best GammaBeam[™] 300-100 CM Equinox [™] Teletherapy System with Avanza 6D Patient Positioning Table

The **GammaBeam**[™] **300-100 CM Equinox**[™] is an evolution of the Theratron line of treatment devices. The advanced design provides freedom in treatment planning and can interface to all of the major record/verify systems to allow for rapid treatment parameter loading, treatment set-up verification and the recording of delivery.



Avanza 6D Positioning Table

NEW Avanza 6D table provides adjustment in all six dimensions including pitch and roll—greatly improving the patient set-up for all treatment cases.

Avanza™ Patient Positioning Table

The **Avanza[™] Patient Positioning Table** demonstrates a high level of stability and accuracy for treatment techniques that require precision.







- Accurate and reproducible patient positioning
- Better than 2 mm positioning accuracy

- Efficient and comfortable patient set-up
- Flexible set-up with "zero" position
- Streamlined set-up with free-float and automated motions
- Kevlar mesh reduces surface dose buildup

GammaBeam[™] 300-100 CM Equinox [™]

- High activity sources
 1.5 or 2 cm diameter
- 390 cGy/min at 80 cm
- 250 cGy/min at 100 cm
- Asymmetric collimators
- Auto Set-Up
- Physical Wedges
 (15, 30, 45 and 60 degrees)
- Collision Detection

- Service Diagnostics
- Motorized Wedge (1 to 60 degrees)
- Wedge and Block Code Interlock
- Fixed Beam and Arc Treatment
- Beam Stopper Option
- In-Room Monitors

- On-board Treatment
 Verification
- Ergonomic Hand Control
- Dual Computer Control System
- Graphical Data Entry
 Interface

NEW! Multi-Leaf Collimator for 80 and 100 cm SAD units— IMRT, IGRT, SRS, SBRT and Tomotherapy capable with ActiveRx


- Machine Verification: Parameters Set and Actual are continually monitored by the machine to ensure accuracy.
- Asymmetric Jaws: Partial fields capable without manual blocking. This feature saves time and reduces the handling requirements of manual block trays.
- Auto Setup: One-button setup and patient loading decreases the time required to prepare patients for treatments.
- Motorized Wedges: 60° Wedge moves in and out of field allowing therapists to block fields simply and effortlessly.



A **Multi-Leaf Collimator** is available as an optional accessory for the Equinox product line, providing 3D Conformal Radiation Therapy (3D CRT) and Intensity Modulated Radiation Therapy (IMRT) capability. The intuitive user interface incorporates a patient database, record and verify functionality, and is DICOM-RT compatible for treatment plan imports.

The Equinox MLC 60

system is the most advanced Cobalt Teletherapy system available.



GammaBeam[™] 100-80 CM



The GammaBeam[™] 100-80 CM is a highly practical model of the GammaBeam family of External Beam Therapy System (EBTS). Convenience and safety, combined with simplicity of design, make it easy to use and easy to maintain. Particularly appropriate for treatment centers requiring extended hours of daily operation and where budgetary considerations are a major concern.



Manual Multi-Leaf Collimator

A manually adjustable multi-leaf collimator is now available with the GammaBeam[™] 100-80 CM product line. The innovative concept of the MMLC system now provides the ability to conform the Cobalt-60 Radiotherapy to the exact tumor shape without the cumbersome use of lead blocks. The method known as 3D CRT, improves the impact on the cancerous tissue while sparing the surrounding healthy tissue. The MLC connects modern treatment methods in radiotherapy with high cost-efficiency and maximum reliability for all environments.





Total Body Irradiator GammaBeam™ 500

The **Total Body Irradiator GammaBeam[™] 500** is a teletherapy unit designed to produce a large fixed rectangular radiation field at an extended source-to-skin distance in order to deliver total body irradiation. The unit can also be used for research and dosimetry purposes. Features include: dose rate up to 40 cGy/min at 2.5 m in air, record and verify and imaging capabilities, graphical touch screen data entry interface and motorized vertical motion of the head.



Patient Positioning Couch

The patient couch is an accessory of the GB500, which includes an integrated portal imaging detector option. The imaging subsystem allows position verification of organ a tenuators, used during AP/PA total body irradiation treatments.

Comparative Analysis of ⁶⁰Co Intensity-Modulated Radiation Therapy

Christopher Fox, H Edwin Romeijn, Bart Lynch, Chunhua Men, Dionne M Aleman, and James F Dempsey Phys Med Biol. 2008 Jun 21;53(12):3175-88.

Abstract: In this study, we perform a scientific comparative analysis of using ⁶⁰Co beams in intensitymodulated radiation therapy (IMRT). In particular, we evaluate the treatment plan quality obtained with (i) 6 MV, 18 MV and ⁶⁰Co IMRT; (ii) different numbers of static multileaf collimator (MLC) delivered 60Co beams and (iii) a helical tomotherapy ⁶⁰Co beam geometry. ... The results of the investigation demonstrate the potential for IMRT radiotherapy employing commercially available ⁶⁰Co sources and a double-focused MLC. Increasing the number of equidistant beams beyond 9 was not observed to significantly improve target coverage or critical organ sparing and static plans were found to produce comparable plans to those obtained using a helical tomotherapy treatment delivery when optimized using the same well-tuned convex FMO model. While previous studies have shown that 18 MV plans are equivalent to 6 MV for prostate IMRT, we found that the 18 MV beams actually required more fluence to provide similar quality target coverage.



For the full article, please visit www.gammatherapy.com

Cobalt-60: An Old Modality, A Renewed Challenge

Jake Van Dyk and Jerry J. Battista Current Oncology, November 1995

Abstract: The discovery of x-rays and radioactivity 100 years ago has led to revolutionary advances in diagnosis and therapy. However, it was not until the middle of the twentieth century that megavoltage photon energies became available through the use of betatrons, cobalt-60 gamma rays and linear accelerators (linacs). The increased photon penetration and skin sparing provided radiation oncologists with new opportunities for optimizing patient treatments. In recent years, several reports have considered various issues which define the "optimum" photon energy for the treatment of malignant disease. In many of these articles, cobalt-60 is mentioned although it is generally not recommended for radiation therapy departments in the western world. Indeed, many now consider cobalt-60 as an old modality

that is only useful for palliative treatments in a large department or for developing countries with limited technical resources. ... In this commentary, we ... briefly review the arguments that have been presented both for and against the use of cobalt-60 as well as add some up-to-date insights and perspectives. Undoubtedly, we will not resolve this debate for all clinical situations. However, we hope that by putting "all the cards on the table", the cobalt-60 option will be viewed from a fairer perspective than we have seen in recent years of rapidly advancing accelerator technology. Furthermore, we also make some recommendations for the designers of cobalt-60 technology so that modernized units can be made more attractive for today's radiation therapy facility.



For the full article, please visit www.gammatherapy.com

Best Theratronics Ltd Machine Shop, Ottawa, Canada

CR-05

DEMAGSTONS





EST GLOBAL

Best Theratronics Ltd Assembly Hall, Ottawa, Canada





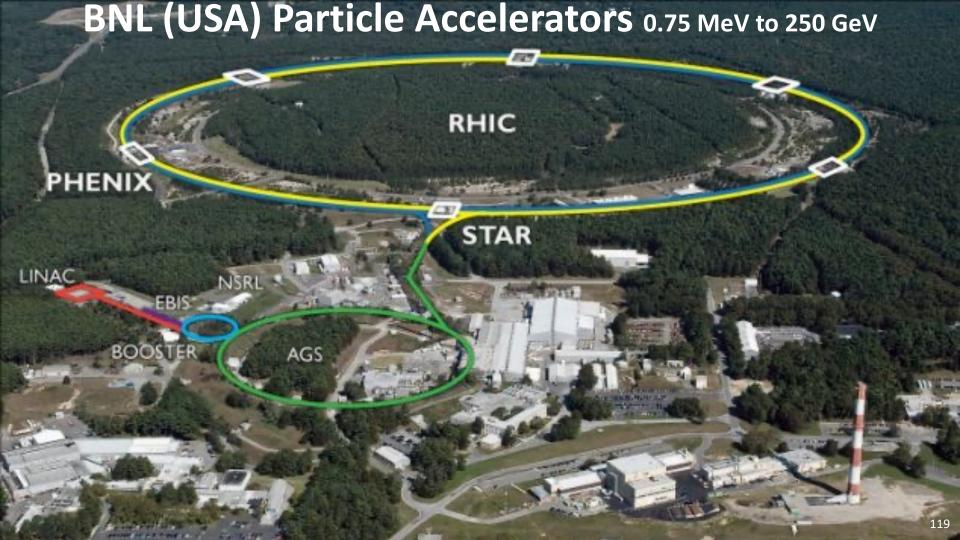


Collaboration with the Best in the World

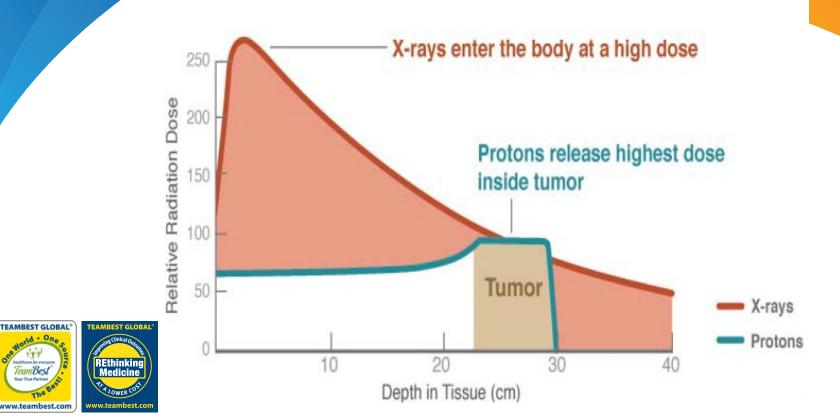
In 2009, Best Medical International (BMI) and Brookhaven National Laboratory (BNL) signed an agreement called CRADA (Cooperative Research And Development Agreement)

> The mandate was to develop an ion Rapid Cycling Medical Synchrotron (iRCMS)





Proton therapy precisely targets tumors, reducing the radiation dose to healthy tissue compared with X-rays¹

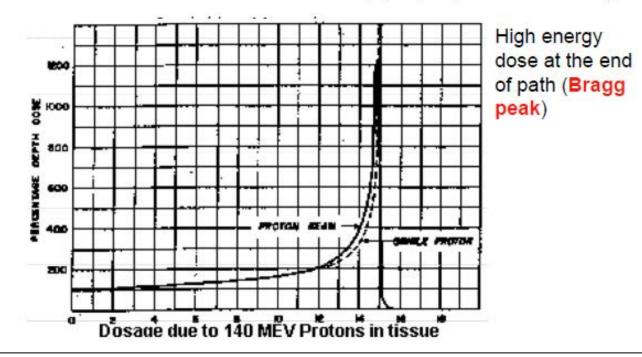


0.

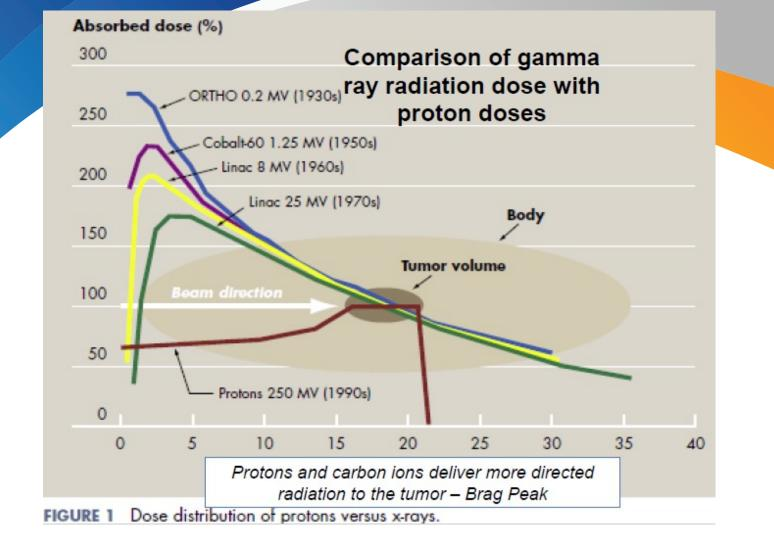
TeamBest Your True Partner

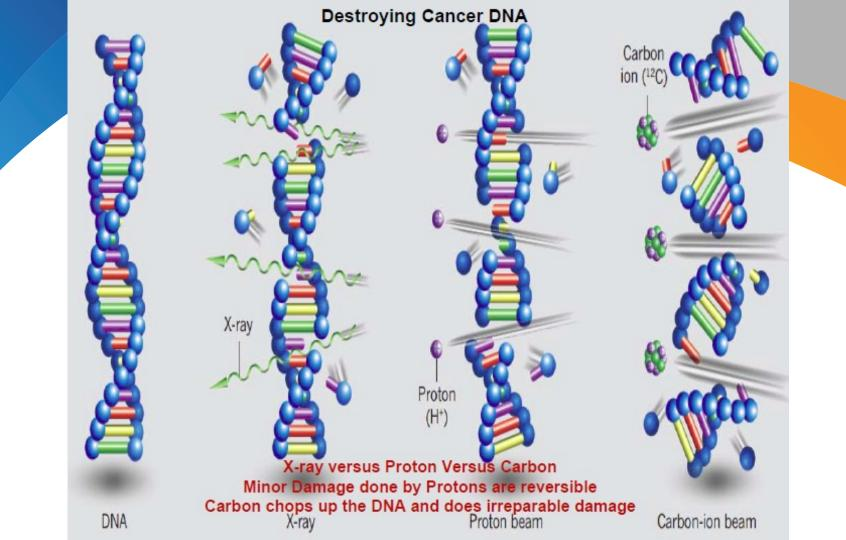
1946 "Radiological Use of Fast Protons" and discovery of the Brag Peak

ROBERT R. WILSON Research Laboratory of Physics, Harvard University

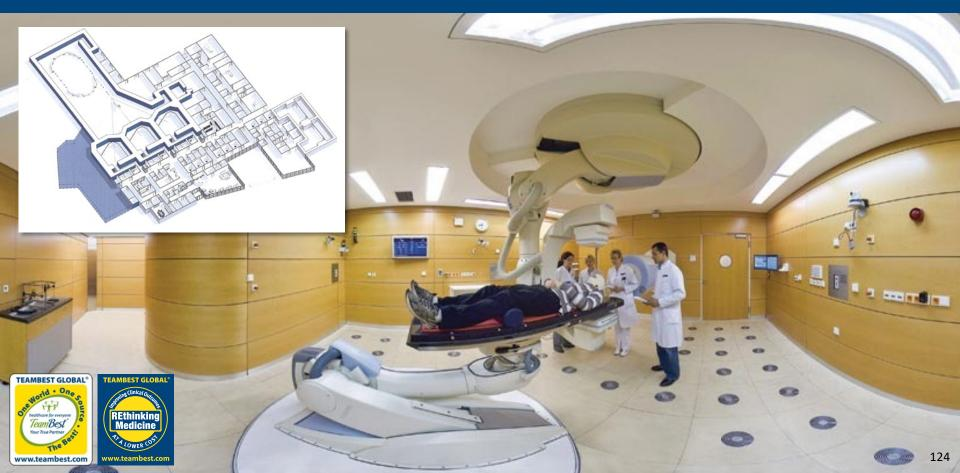








Typical Treatment Room





Supine CT Verification

Single-Room Solution

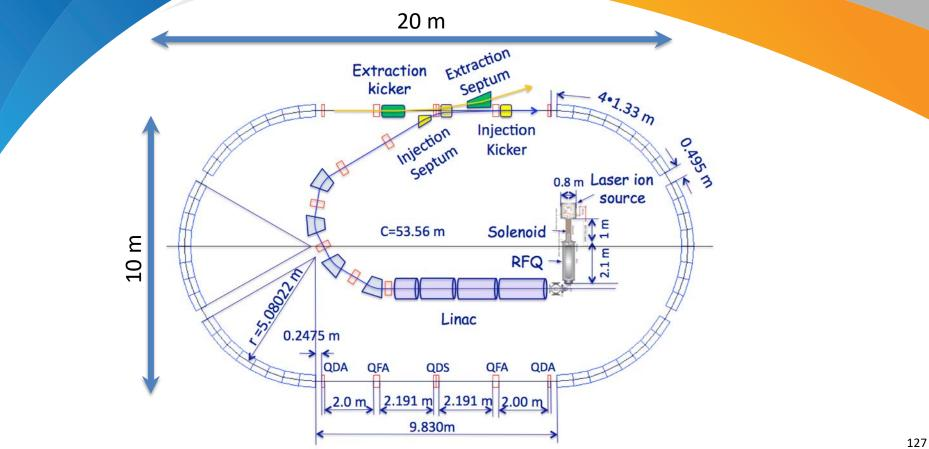
Seated CT Verification








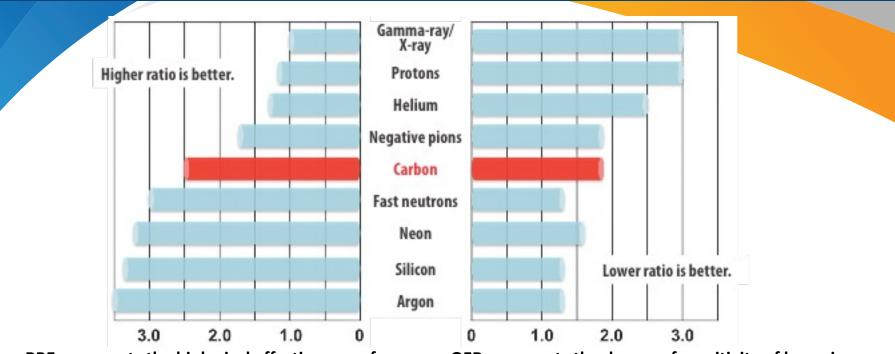
BEST / BNL iRCMS – Much Smaller Footprint



Racetrack Synchrotron



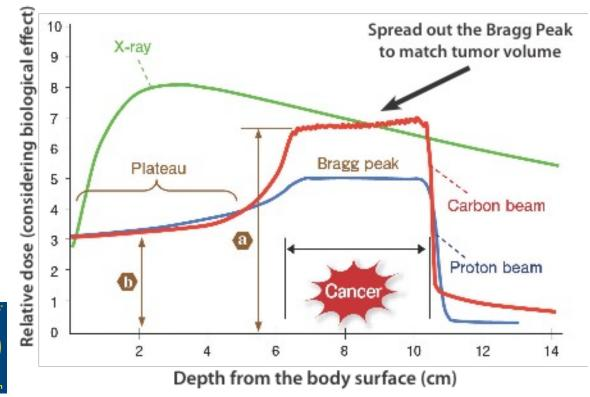
RBE: Relative Biological Effectiveness OER: Oxygen Enhancement Ratio



RBE represents the biological effectiveness of radiation in the living body. The larger the RBE, the greater the therapeutic effect on the cancer lesion. OER represents the degree of sensitivity of hypoxic cancer cells to radiation. The smaller the OER, the more effective the therapy for intractable cancer cells with low oxygen concentration.

Clinical Comparison: X-rays vs. Protons vs. Carbon lons

Peak-to-Plateau ratio of the RBE (a/b) is larger in carbon ion beams than for proton beams.



TEAMBEST GLOBAL

TeamBest

www.teambest.com

our True Parto

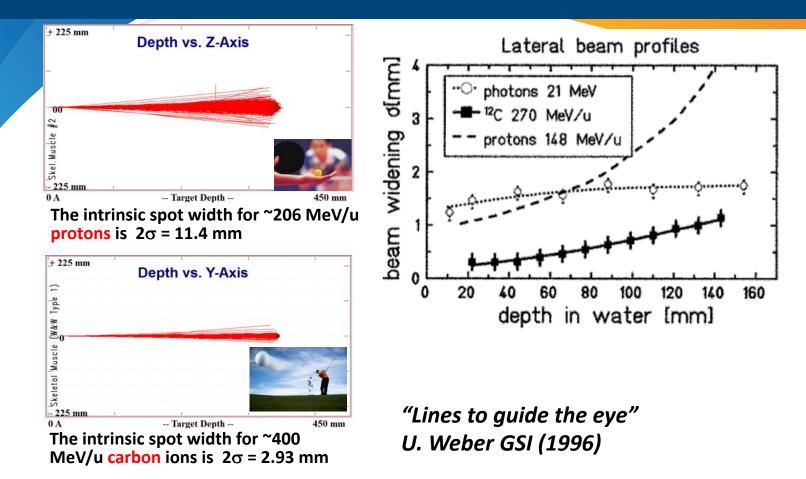
TEAMBEST GLOBAL

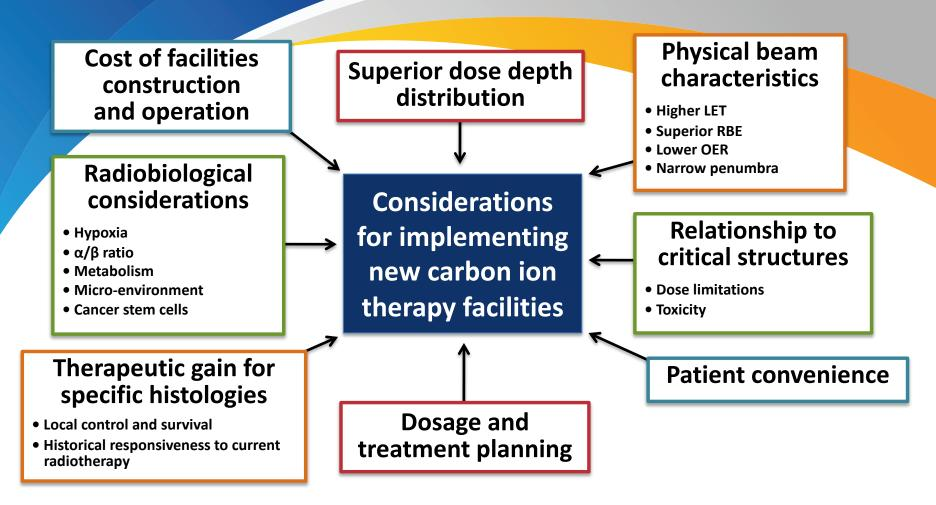
REthinking

Medicine

Graph courtesy of Hirohiko Tsujii et al., Radiological Sciences, 50(7), 4, 2007

Carbon lons are more precise than Protons





Medical Advantage

Deliver 20 times the cancer killing power of protons

• Cure the patient 4 to 10 times faster

Benefit to Patient

- Shorter treatment times potentially 4 to 10 times less
- Less stress for the patient physically, emotionally & financially
- Less unnecessary radiation exposure

Benefit to Society A Heavy Ion Center will provide maximum advantage to the general public by having the capability to treat many more patients than a Proton Center with the same number of treatment rooms

Best Supplies Proton Systems Upgradeable to Helium and Carbon!

State of the Art Manufacturing Facilities



Best NOMOS (Pittsburgh, PA) & Best Theratronics (Ottawa, ON)







Assembly



Future Development Flash Therapy





Best[™] Integrated Radiotherapy Solutions

X-Beam[™] Image-Guided Multi-Energy Linac System

X-Beam[™] Robotic Radiosurgery System

E-Beam[™] Robotic IORT Linac System

The Future of Flash Radiation Therapy

Flash Therapy, first known as Intra Operative Radiation Therapy (IORT), was initiated in the late 1960s by doctors in Japan. IORT is now commonly referred to as Flash Therapy. Doctors in Japan performed the surgery and radiation therapy in two separate locations.

In 1975, at Howard University Hospital in Washington, DC, the late Dr. Ulrich K. Henschke and his team—which included Dr. Krishnan Suthanthiran, President/Founder of TeamBest Global Companies—became the first to perform both procedures in the same room, advancing Flash Radiation Therapy.

TeamBest Global Companies plan to introduce a new version of the IORT System/Flash Therapy, utilizing a robot. It's noteworthy that this is the first time a robot has been used, and Best Medical International holds a patent for this Robotic Electron Linac.

Please visit www.teambest.com to find out more.







KITSAULT ENERGY UPDATE: WHERE WE STAND TODAY

KRISHNAN SUTHANTHIRAN FOUNDER & PRESIDENT, KITSAULT ENERGY







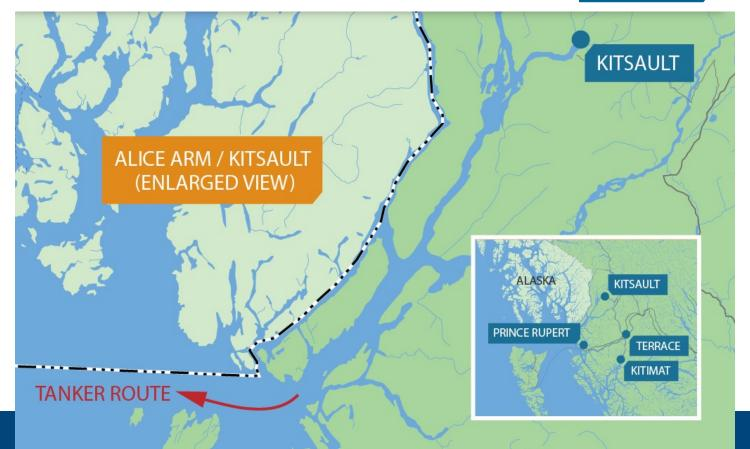






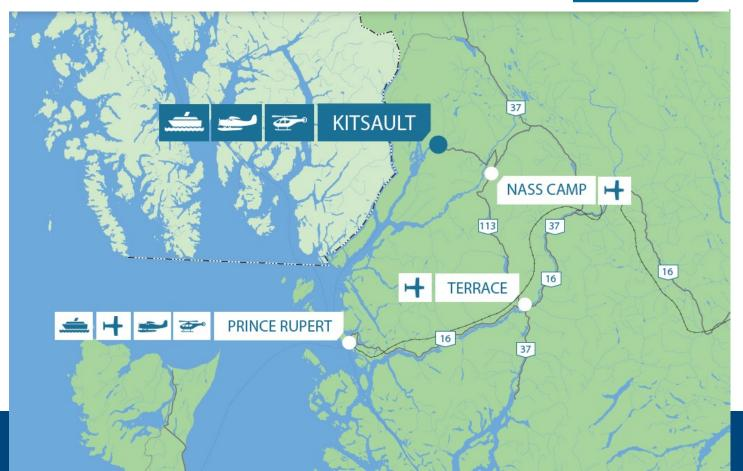
















EXISTING HOUSING INFRASTRUCTURE:

SINGLE FAMILY HOMES

 95 THREE BEDROOM HOMES AVAILABLE.

APARTMENT BUILDINGS

• 150 TWO AND THREE BEDROOM APARTMENTS AVAILABLE.

FUTURE DEVELOPMENT

- 30 BUILDING FOUNDATIONS ALREADY IN PLACE.
- VACANT LAND THE POTENTIAL DEVELOPMENT OF PRIME OCEAN AND MOUNTAIN VIEW LOTS.







COMMUNITY INFRASTRUCTURE:

RECREATION CENTRES

- THE 25,000 SQUARE FOOT COMMUNITY CENTRE.
- FOUR SHEET CURLING RINK, MOVIE THEATRE AND A PUB.

SHOPPING CENTRE

 22,000 SQUARE FOOT SHOPPING CENTRE WITH A GROCERY STORE, BANK, AND POST OFFICE

EXECUTIVE HOUSE

VIP GUEST HOUSEWITH 4
 BEDROOMS, 5 BATHROOMS
 AND A BOARDROOM.

MEDICAL CENTRE

INDUSTRIAL BUILDINGS




























ADVANTAGES OF KITSAULT ENERGY AS A DEDICATED ENERGY CORRIDOR AND EXPORT TERMINAL

1. Kitsault is the closest location to the natural gas rich Northeast British Columbia, Canada to establish a Dedicated Energy Corridor, Export Terminal and Port.







ADVANTAGES OF KITSAULT ENERGY AS A DEDICATED ENERGY CORRIDOR AND EXPORT TERMINAL

 It has the infrastructure, 90 houses (three bedroom with basement) and 150 condos (2–3 bedrooms) to house nearly 1000 residents, along with the necessary Recreation Center, Medical Clinic, Shopping Center, Post Office, Bank, Restaurants, Supermarket, etc. ready to occupy.







3. It has full British Columbia Hydro Power service to the entire town site.









4. It can be accessed by road, multiple airports, water, helicopters, float planes, water taxi, etc.







5. It has a Deep Water Port for navigation of Tankers, Barges, Ships, etc.







6. Sufficient land for FLNG, Land Based LNG, Port, Export Terminal, and other infrastructure.







7. It will save two to three years in project planning, construction of pipelines and other facilities.







8. A project using Kitsault, can save as much as 5 Billion USD from the total cost of the project.







ADVANTAGES OF KITSAULT ENERGY AS A DEDICATED ENERGY CORRIDOR AND EXPORT TERMINAL

9. The pipeline can be shorter by 100 to 200 kilometers, and savings on this alone can be 1 to 3 Billion USD in cost and 1 or more years of time.











10. Kitsault is a privately owned Fee Simple Property, with 350 acres of land. Additionally, many thousands of acres of land are available if needed.







ADVANTAGES OF KITSAULT ENERGY AS A DEDICATED ENERGY CORRIDOR AND EXPORT TERMINAL

11. Kitsault is located in the Regional District and not a Municipality. Therefore, industrial and other taxes will be lower with potential savings of hundreds of millions USD or more per year in taxes alone.







ADVANTAGES OF KITSAULT ENERGY AS A DEDICATED ENERGY CORRIDOR AND EXPORT TERMINAL

12. Kitsault used to be a Molybdenum (used for strengthening steel) Mine, and as a result, extensive environmental assessment has been performed for the site itself as recently as 2012.









ADVANTAGES OF KITSAULT ENERGY AS A DEDICATED ENERGY CORRIDOR AND EXPORT TERMINAL

13. The pipeline from Northeast B.C. to Kitsault will primarily be along less populated Crown Land and some First Nation's land with little variation in elevation, and therefore causing the least environmental impact.







ADVANTAGES OF KITSAULT ENERGY AS A DEDICATED ENERGY CORRIDOR AND EXPORT TERMINAL

14. From Kitsault's Export Terminal, the Tankers, Barges and Ships can enter the ocean quickly without experiencing any congestion from navigation related to other traffic such as containers or grain loading and unloading as in other ports.







ADVANTAGES OF KITSAULT ENERGY AS A DEDICATED ENERGY CORRIDOR AND EXPORT TERMINAL

15. Asia will be able to rely for their energy needs, on supplies from the privately owned Kitsault Energy and join as an equity partner to have a long term contract with a stable and reliable supply at reasonable prices from Canada, a strong, vibrant and democratic country.







ADVANTAGES OF KITSAULT ENERGY AS A DEDICATED ENERGY CORRIDOR AND EXPORT TERMINAL

16. A Dedicated Energy Corridor and Export Energy Terminal at Kitsault will have a tremendous future for other expansion plans benefitting British Columbia, all of Canada and Asia.









ADVANTAGES OF KITSAULT ENERGY AS A DEDICATED ENERGY CORRIDOR AND EXPORT TERMINAL

17. Investments will be made for First Nations communities for purified drinking water, sewer systems, healthcare, education, job training, jobs, and housing. Kitsault Energy alongside Best Global Talent Agency and Best Cure Foundation are eager to participate proactively in partnership with First Nations.





PARTNER WITH

KITSAULT ENERGY







KITSAULT ENERGY

FUELING THE GREEN FUTURE

FOR MORE INFORMATION ABOUT KITSAULT ENERGY PLEASE CONTACT:

KRISH SUTHANTHIRAN PRESIDENT KRISH@KITSAULTENERGY.COM

kitsaultenergy.com

For more information about Krishnan Suthanthiran, the Best Cure Foundation or **TeamBest Global Companies and** Kitsault Energy, please visit www.teambest.com



Thank You

